Full Year Results

Audiocast presentation

CEO, Marcel Kokkeel CFO, Exec. VP Eero Sihvonen Q1-Q4 2015



2015: ANOTHER YEAR OF ACTION

CITYCON BECOMES A TRULY PAN NORDIC PLAYER AND THE LARGEST LISTED SHOPPING CENTRE SPECIALIST IN THE REGION

CITYCON

LÉNS

Highlights 2015

Larger scale and improved country balance through Sektor acquisition

Solid operating performance

Improved portfolio quality through capital recycling

Successful debt refinancing

Solid Earnings and EPS

- Successful acquisition and integration of Sektor
- Integration has moved faster than planned
- Fair value (by JLL) of Norwegian portfolio in line with acquisition price
- Refinancing successfully completed at favorable terms
- Like-for-like NRI growth of 1.1%
- Q3-Q4 performance of Norwegian operations in line with expectations
- Occupancy increased y-o-y by 0.5%-points to 96.8%
- Record high level of development activity in 2015
 - IsoKristiina completed, Iso Omena and Mölndal Galleria progressing according to plan with high tenant demand
- EUR 148 million of divestments, 17 properties
- Acquisition of minority stakes in Norway and Åkersberga Centrum
- EUR 900 million refinanced
- Cost of debt reduced to 3.04% and maturity extended to 5.5 years
- Credit rating upgraded to Baa1by Moody's
- EPRA EPS guidance was lifted in Q3
- Full year EPRA EPS EUR 17.3 cents
- Dividend proposal EUR 0.15 per share

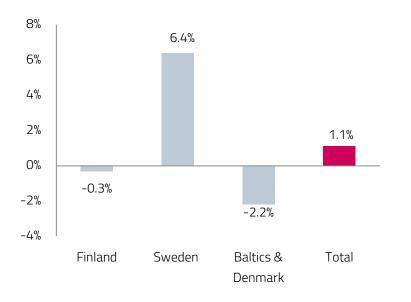


2015: SOLID OPERATING PERFORMANCE

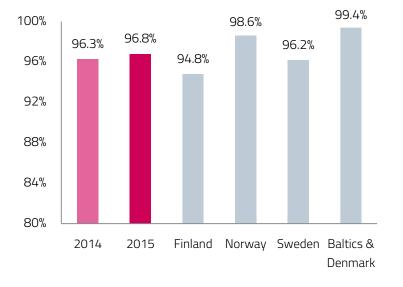
FVCC

Q1-Q4 Overall solid NRI growth and strong occupancy 2015

Like-for-like NRI growth



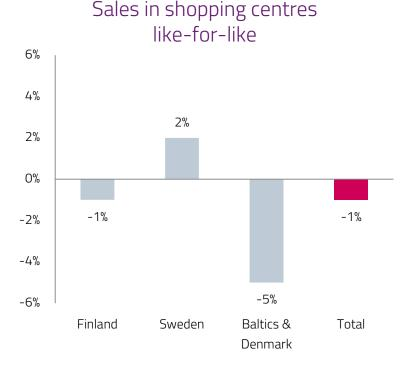
Occupancy rate



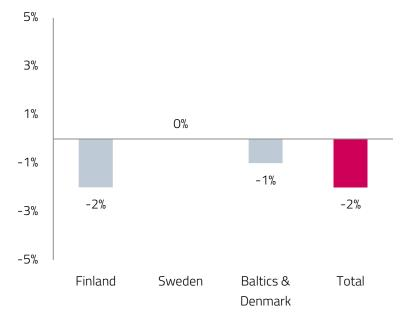
- Operating results reflect the general performance of the main economies
- Citycon's strategy of day-to-day shopping centres has proven its resilience in Finland
- Increased competition in Tallinn reflected in negative NRI growth for Baltics
- Norway and Kista Galleria not included in the like-for-like portfolio



Positive sales development in Sweden and Norway, Finland still weak



Footfall in shopping centres like-for-like



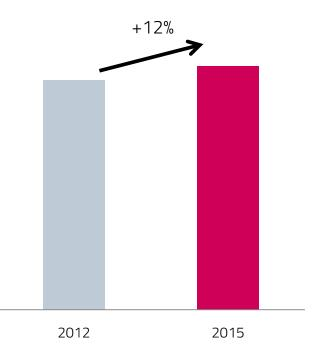
- Finland showing signs of recovery
- Norway: sales +4% and footfall +1%
- Kista Galleria: sales +1% and footfall +2%



Q1-Q4 Kista Galleria – strong performance continues 2015

- High occupancy of 99%
- Fair value change since acquisition + EUR 79 million
- >19 million visitors in 2015
- Positive leasing spread, above the Swedish portfolio average
- Extended H&M signed, flagship concept (4,000 sq.m.)
- Increased offer of restaurants and daily services (33% of GRI)
- Limited impact from opening of Mall of Scandinavia
 - November-December footfall declined 5-10%. January shows recovery towards normalised levels
- Significant population growth in primary catchment area (~ 20% by 2020)







Sustainable mind-set - Forerunner in the Nordics

most retail certificates in the Nordics

- 50% of Citycon's shopping centres are BREEAM In Use certified
- 80 60 40 20 20 Dec. 2014 Dec. 2015 Dec. 2016 Dec. 2017

Key results 2015

Energy consumption, kWh/sq.m.



Recycling rate

95% (target >90%)

Within top 10% of reviewed companies:



Among the top of the industry:



CI CITYCON

Majority of the portfolio has an environmental certification by year 2017, with most of the key assets certified in 2015

8

SEKTOR Cottage INTEGRATION MOVING FAST

WAGNER

APOTEK

clas on

INMONOPO

Sektor integration faster than planned

		INITIAL TARGET	STATUS
ORGANIZATION	 Savings in Sektor SG&A of ≥10% 	≥ EUR 1 million p.a.	Increased to ~ EUR 2 million p.a.
OPERATIONS	 Tenant, specialty leasing, marketing, digital optimisation Improved purchasing power 	LFL NRI growth of 100 bps above CPI	On track
(RE)DEVELOPMENTS	 Extension / (re)development investments of approx. EUR 30-40 million p.a. 	≥ 150 bps over required valuation yield	On track
FINANCE RESTRUCTURING	 Lower average cost of debt, decreased net financing expenses 	~ EUR 2-3 million p.a.	Increased to ~ EUR 6 million p.a.



NORDIC FUNDAMENTALS REMAIN STRONG



Nordic fundamentals remain strong, however, countries are on different courses (1/2)

- Strong country ratings
 - Norway, Sweden and Denmark: AAA
 - Finland: AA+/AAA
- Oslo, Stockholm, Copenhagen and Helsinki among the fastest growing cities in Europe
 - 1-1.5% growth p.a.
 - 65% of Citycon's portfolio in capital cities

Finland

- GDP expected to shift to positive trend in 2016
- Government to implement some structural reforms
- Household debt still at modest level (124%)

Sweden

- Robust GDP growth forecast
- Inflation expected to rise

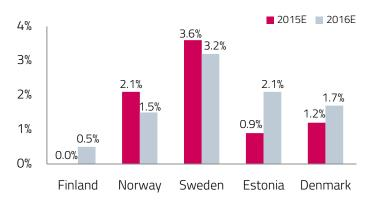
10% 8.0% 8% 6% 4% 3.1% 2% 0%

-2%



Retail sales growth in 2015

GDP growth



Source: Statistics Finland/Norway/Sweden/Estonia/Denmark, European Commission, Nordea Economic Outlook, IHS, United Nations



1.3%

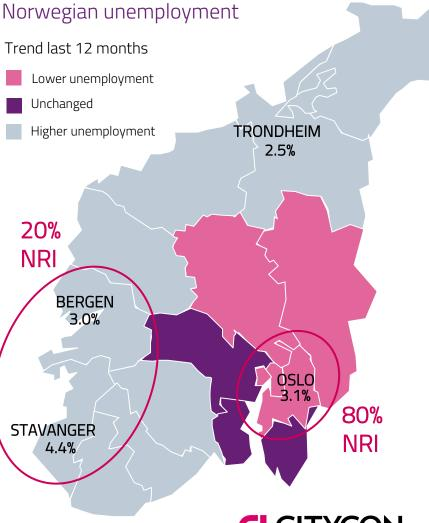
Nordic fundamentals remain strong, however, countries are on different courses (2/2)

Q1-Q4 2015

Norway

- Effects of decline in oil industry mostly concentrated on the Norwegian west coast
- Continued growth through private spending and increased export
 - Private consumption growth of ~1.5-2% p.a.
- Inflation to remain at high level (1.5-2.5% p.a.)

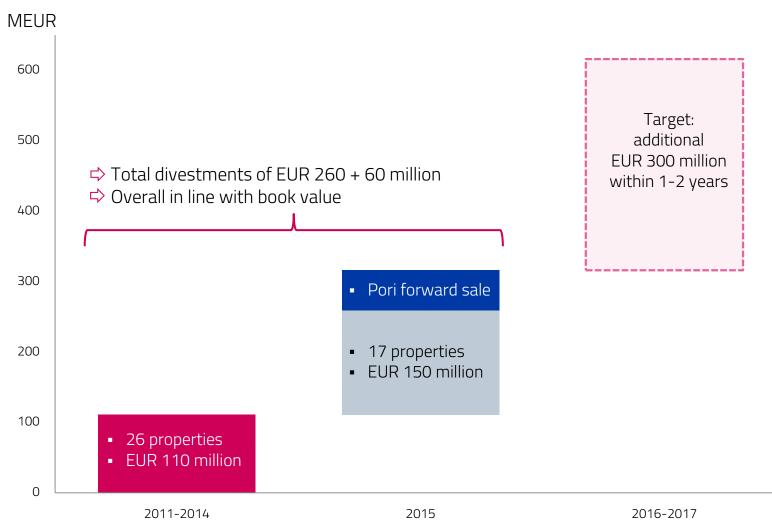
80% of Citycon's NRI in regions that are not or mildly affected by the decline in the oil industry



IMPROVED PORTFOLIO QUALITY THROUGH CAPITAL RECYCLING



Q1-Q4 Successful execution of disposal programme 2015





Good progress of development portfolio

	Area before/ after, sq.m.	Expected investment, MEUR ¹⁾	Actual gross investments by 31.12.2015, MEUR	Expected yield on completion when stabilised, %	Pre-leasing rate, %	Completion target
lso Omena	63,300 99,000	182.0 (250.0)	82.2	6.0	Part 1: 83% Total SC: 80%	Q3/2016 & Q2/2017
Mölndal Galleria	- 24,000	60.0 (120.0)	10.8	7.0	50%	Q2/2018
Porin Asema-aukio	18,800 23,000	40.0	15.6	-	100%	Q2/2017
Stenungstorg	36,400 41,400	18.0	16.3	7.5	95%	Q2/2016
IsoKristiina	22,400 34,000	56.0	55.7	7.0	92%	Completed Q4/2015

¹⁾ The number in brackets reflects Citycon's total investment in the project including agreed buyouts of JV shares



Q1-Q4 2015

CITYCON

Iso Omena - Best shopping centre in Finland

- Part 1 to open after summer at the same time as the new metro
- Good tenant demand, pre-leasing of part 1 increased to 75%, additionally 8% main terms agreed
- Creating a true dining destination,
 50 restaurants and cafes
- New tenants include extended H&M, Starbucks, Espresso House, Athlete's foot (first in Finland)

Mölndal Galleria – Top class community shopping centre in the heart of growing area

Q1-Q4

2015

- Strong tenant demand
- Expected annual visitors of 5-6 million
- Several major chains signed e.g. H&M, Systembolaget, Lindex, KappAhl and a large ICA grocery store

Straedet – daily shopping centre in wealthy and 201-04 growing Copenhagen area



Development pipeline Q1-Q4one project committed and one planned ≥ 2015 2015

	Estimated project area/additio nal sq.m.	Expected gross investment, MEUR	Target for project initiation/ completion	
C Tumba Centrum	11,000	55	2016/2017	Extension project combined with a new bus terminal. Zoning has been approved, pre-leasing ongoing
P Lippulaiva	36,000/ 23,000	50-70	2016/2017	Extension possibility of the shopping centre. Zoning process ongoing due to the plans to extend the western metro line and build a new bus terminal next to Lippulaiva. Plans include a new library, cultural services and hypermarket
Norwegian properties		30-40 p.a.		Smaller (re)developments/refurbishments in several centres e.g. Stovner, Buskerud, Downtown

• (Re)development capex of approx. EUR 150-200 million p.a.

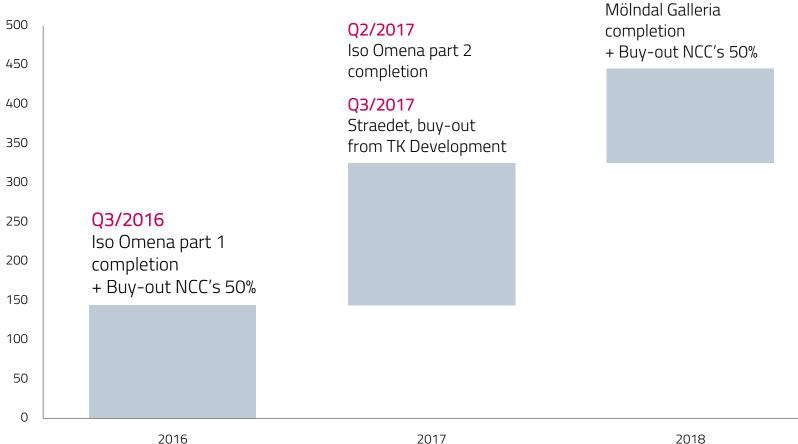


Impact of (re)developments and committed acquisitions as of 2017

Q2/2018

Investment volumes that come online

EUR million



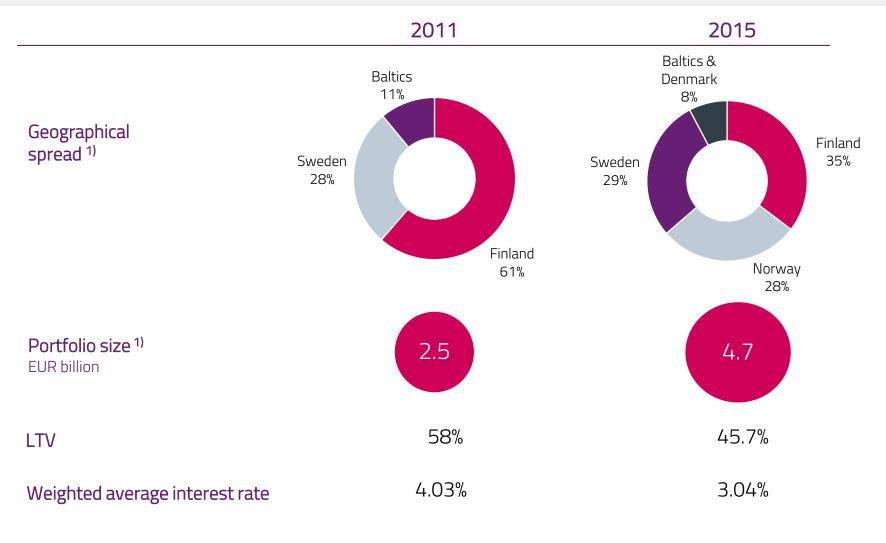


2016 ONWARDS: FROM TRANSFORMATION TO CONSOLIDATION

Ike Ome is

CI CITYCON

2011-2015 transformation journey: Q1-Q4 Increased scale and diversification of cash flow 2015





Key target areas 2016 onwards

Q1-Q4 2015

Further integration of Citycon Norway

 ~EUR 2 million administrative cost savings p.a.

Overall long-term like-for-like NRI growth target of 100 bps above inflation

Successful completion of ongoing developments

- EUR 150-200 million p.a.
- ≥150 bps above yield requirement

Improve quality of the portfolio through continued execution of divestment strategy (Additional EUR 300 million)



CITYCON

Outlook 2016 onwards

 Result negatively impacted by: EPRA EPS 2016: • Full year impact of EUR 150 million non-core disposals in 2015 EUR 15.5-17.5 cents Substantial nr of sq.m. taken offline e.g. Iso Omena, Myyrmanni 2017/2018: uplift in Major (re)developments and committed acquisitions come online rental income and Significant improvement of portfolio quality and quality of earnings earnings Maintaining a strong LTV target range 40-45% • balance sheet Maintain or improve current credit ratings by Moody's and S&P



FINANCIAL RESULTS - STABLE RESULTS - NORWEGIAN VALUES CONFIRMED - SUCCESSFUL REFINANCING

KIS

GALLERIA



Financial results

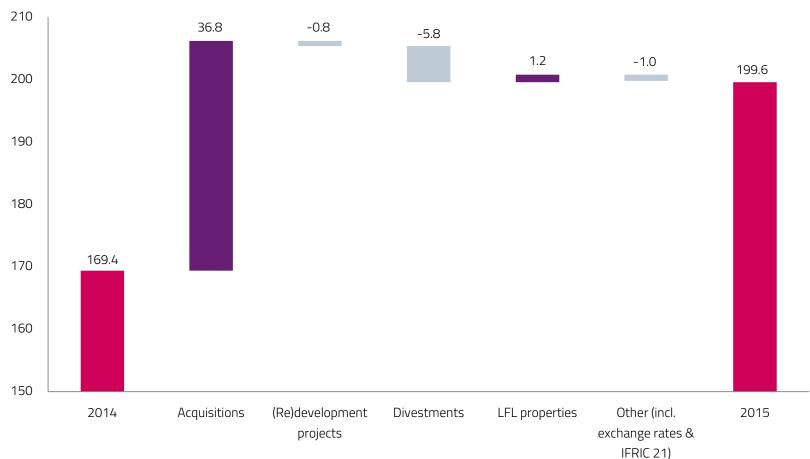
MEUR	2015	2014	%	2015 incl. Kista 100%
Gross rental income	223.9	189.4	18.2	258.3
Net rental income	199.5	169.4	17.9	229.7
Direct Operating profit ¹⁾	175.4	149.8	17.1	203.8
EPRA Earnings	130.8	99.7	31.2	n.a.
EPRA EPS (basic)	0.173	0.178	-2.8	n.a.
EPRA NAV per share	2.74	3.01	-9.1	n.a.

- Modest decrease of EPRA EPS to EUR 0.173
 - 35% increase in average number of shares due to the rights issue in July
- Kista Galleria contributed to the IFRS based profit for the period by approx. EUR 23.9 million in Q1-Q4/2015



CICITYCON

NRI development



EUR million

NRI by country

MEUR	Q4/2015	Q4/2014	%	2015	2014	%
Net rental income	57.5	41.5	38.6	199.6	169.4	17.9
NRI, Finland	23.1	25.9	-10.8	96.9	103.0	-5.9
NRI, Norway	18.7	n.a.	n.a.	36.8	n.a.	n.a.
NRI, Sweden	9.4	9.2	2.4	39.7	38.9	2.2
NRI, Baltics & Denmark	6.4	6.4	-0.3	26.2	27.5	-4.8



Occupancy improved following Sektor acquisition

	31 Dec 2015	31 Dec 2014
Occupancy rate (economic), %	96.8	96.3
LFL occupancy rate (economic), %	95.7	96.1
Occupancy cost ratio, % (LFL shopping centres)	9.1	9.2
Average rent, EUR/sq.m./mth	22.3	21.6

- Increase in average rent due to divestments and index increments. Leasing spread under pressure in Finland and Estonia.
- Continued modest occupancy cost ratio



Stable leasing indicators

	Q4/2015	Q4/2014	2015	2014
Average rent, EUR/sq.m.	22.3	21.6	22.3	21.6
# of leases started	304	184	895	595
Total area of leases started, sq.m.	52,063	34,168	173,301	122,568
Average rent of leases started, EUR/sq.m.	23.9	22.1	23.2	19.9
# of leases ended	295	222	1 114	724
Total area of leases ended, sq.m.	75,101	47,826	278,984	144,880
Average rent of leases ended, EUR/sq.m.	21.3	20.1	20.1	21.0
Leasing spread of renewals, %	-5.7	-0.5	-4.5	-3.4

- Leasing spread of renewals refers to leases that are renewed with the same tenant concerning the same premise
- The leasing spread for 2015 including Kista Galleria (100%) was -3.1%



Income statement

MEUR	Q4/2015	Q4/2014	2015	2014	%
Gross rental income ¹⁾	65.3	46.4	223.9	189.4	18.2
Service charge income	24.0	14.4	71.7	55.9	28.2
Property operating expenses	-31.5	-18.9	-94.6	-74.4	27.1
Other expenses from leasing operations	-0.3	-0.4	-1.4	-1.6	-9.9
Net rental income	57.5	41.5	199.6	169.4	17.9
Administrative expenses	-11.7	-6.3	-36.8	-20.7	78.0
Other operating income and expenses	-7.6	-0.1	-4.2	1.0	-
Net fair value gains on investment property	0.2	2.2	7.3	15.7	-53.1
Net losses on sale of investment property	-4.7	0.0	-17.1	-0.3	-
Operating profit	33.7	37.3	148.9	165.0	-9.8
Net financial income and expenses	-11.4	-11.8	-52.3	-77.5	-32.5
Share of profit/loss of joint ventures	6.5	5.3	19.4	14.9	30.5
Profit/loss before taxes	28.8	30.8	116.0	102.4	13.2
Profit/loss for the period	25.2	23.0	110.4	89.7	23.0

¹⁾ Citycon has changed its income statement format to be more comparable to peers'. Turnover row has been excluded and maintenance rents have been reclassified from gross rental income to service charges



Positive valuation driven by Sweden

	Fair value changes MEUR		Weighted yield requ	Fair value	
	Q4/2015	2015	31 Dec 2015	31 Dec 2014	31 Dec 2015
Total	0.2	7.3	5.7	6.1	4,091.6
Finland	-11.7	-37.1	5.9	6.1	1,659.4
Norway	0.2	0.2	5.2	-	1,330.8
Sweden ¹⁾	12.6	39.6	5.4	5.7	739.0
Baltics & Denmark	-0.9	4.7	6.9	7.2	362.4

• Fair value change for Q1-Q4/2015 including Kista Galleria (100%) was EUR 46.1 million



Goodwill related to Sektor acquisition

MEUR	31 Dec 2015
Purchase price (NAV)	472.8
Sektor IFRS net asset value acquired	344.3
Goodwill	128.5
FX-change from the fixed NOK/EUR-rate	52.2
Decrease in income tax percentage	-9.2
Goodwill total	171.5

- Goodwill was tested for the first time at year-end. No need for impairment.
- However, a goodwill reduction cost of EUR 9.2 million was recognised in other operating income and expenses due to the decrease in Norwegian income tax percentage
- The goodwill mainly arise from two different sources:
 - The difference between how deferred taxes are calculated for IFRS based financial statements and the value ascribed to it in negotiations
 - The FX-change of the fixed NOK/EUR exchange rate



Strong balance sheet

MEUR	31 Dec 2015	31 Dec 2014
Investment properties	4,091.6	2,769.1
Total non-current assets	4,573.6	2,965.2
Investment properties held for sale	1.7	7.2
Total current assets	89.1	64.8
Total assets	4,664.4	3,037.2
Total shareholders' equity	2,245.5	1,652.5
Total liabilities	2,418.8	1,384.8
Total liabilities and shareholders' equity	4,664.4	3,037.3

	31 Dec 2015	31 Dec 2014
EPRA NAV per share, EUR	2.74	3.01
EPRA NNNAV per share, EUR	2.46	2.63
EPRA Net Initial Yield (NIY), %	5.4	6.1

 EPRA NAV has been adjusted for goodwill, which has resulted from deferred taxes relating to the Sektor acquisition



FINANCING OVERVIEW



An active year on the debt financing front

Sektor refinancing completed in December

Reduced average interest rate and extended loan maturity Refinancing was a combination of bonds, divestments and a new bank loan

- Average interest rate decreased to 3.04% mainly due to favorable terms on the new bank loan and unwinding of swaps
- Loan maturity extended to 5.5 years, above Citycon's long-term target of > 5 years

Rating's upgrade

 Moody's upgraded Citycon's corporate credit rating to Baa1 on 15 January based on Citycon's improved business profile following the acquisition of Sektor

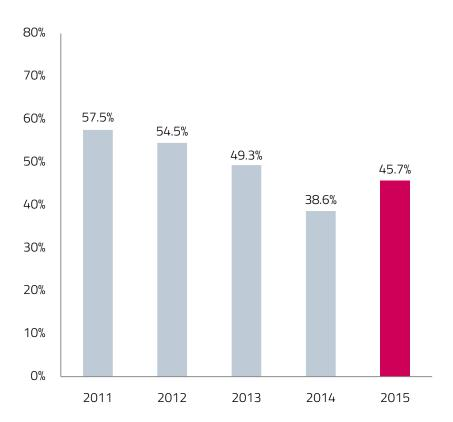


Increased debt level following Sektor acquisition

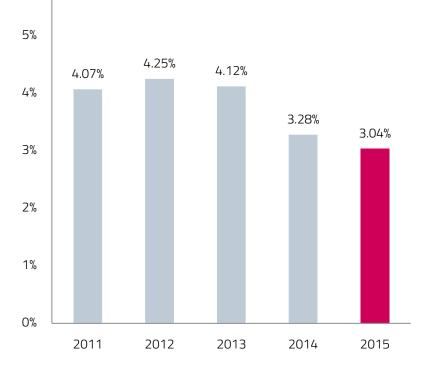
6%

Q1-Q4 2015

Loan to Value



Weighted average interest rate





Sektor refinancing completed

- Three bonds in September:
 - NOK 1,400 million bond
 10 yr, fixed 3.90%
 - NOK 1,250 million bond
 5.5 yr, floating 3m Nibor +155 bps
 - Eurobond of EUR 300 million
 7 yr, fixed 2.375%, has been swapped into NOK
- Divestment proceeds of approx EUR 76 million used for Sektor refinancing purposes
- In December a NOK1,300 million 5.5 year secured bank facility was signed, completing the refinancing
 - NOK interest rate swaps were unwound and new were entered into decreasing the cost of debt and extending the loan maturity

The overall refinancing cost of approx. 3% including hedging is lower than originally estimated

CITYCON

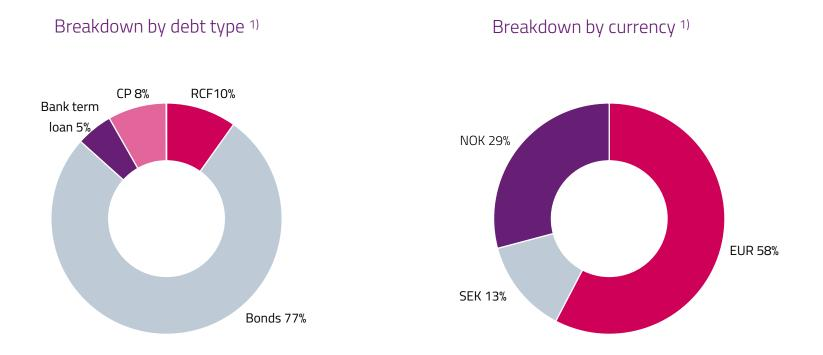
Financing key figures

	Q4/2015	Q4/2014	Q3/2015
Interest bearing debt, fair value, MEUR	2,037.1	1,188.4	2,022.6
Available liquidity, MEUR million	377.1	449.8	379.0
Average loan maturity, years	5.5	5.9	5.5
Interest hedging ratio, %	84.8	88.0	88.2
Weighted average interest rate, % ¹⁾	3.04	3.28	3.39
Loan-to-value (LTV), %	45.7	38.6	45.2
Financial covenant: Equity ratio (>32.5%)	48.3	54.8	47.7
Financial covenant: ICR (>1.8)	3.8	3.1	3.7

- Increased debt level following the Sektor acquisition. Increase compared to previous quarter mainly a result of minority buy-outs in Q4/2015
- Available liquidity and financial covenants at comfortable levels

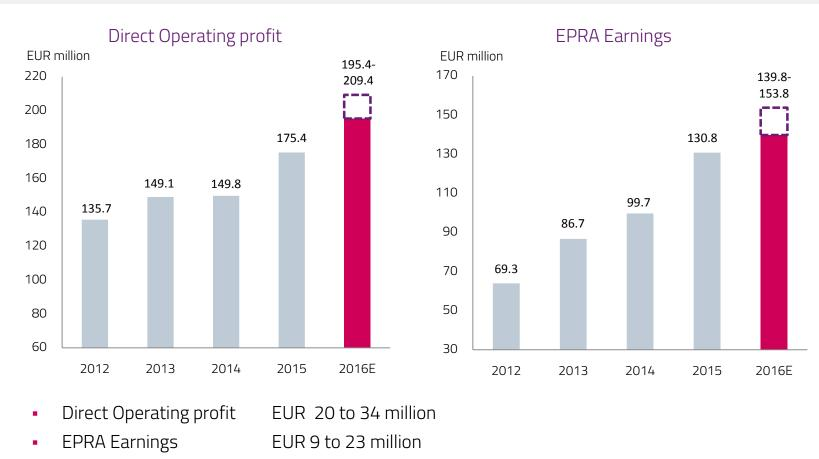


Debt type and currency split



- Currency breakdown shifted following the Sektor acquisition, and now reflects the country asset splits.
- Part of EUR debt has been converted to SEK and NOK debt using cross-currency swaps

Outlook 2016



• EPRA EPS (basic) EUR 0.155–0.175

The Board proposes a dividend of EUR 0.01 per share and an equity repayment of EUR 0.0275 per share. Additionally, the Board will seek an authorization to decide on the distribution of assets from the invested unrestricted equity fund for a maximum of EUR 0.1125 per share.





Disclaimer

This document and the information contained herein is strictly confidential and is being provided to you solely for your information. This document may not be retained by you and neither this document nor the information contained herein may be reproduced, further distributed to any other person or published, in whole or in part, for any purpose.

These materials do not constitute an offer or solicitation of an offer to buy securities anywhere in the world. No securities of Citycon Oyj (the "Company") have been or will be registered under the U.S. Securities Act of 1933, as amended (the "Securities Act"). Certain ordinary shares of the Company have been offered to "qualified institutional buyers" (as such term is defined in Rule 144A ("Rule 144A")) under the Securities Act, in transactions not involving a public offering within the meaning of the Securities Act. Accordingly, such shares are "restricted securities" within the meaning of Rule 144 and may not be resold or transferred in the United States, absent an exemption from SEC registration or an effective registration statement. There will be no public offering of the securities in the United States.

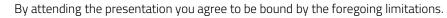
Subject to certain exceptions, neither this document nor any part or copy of it may be taken or transmitted into the United States or distributed, directly or indirectly, in the United States, or to any "U.S. Person" as that term is defined in Regulation S under the Securities Act. Neither this document nor any part or copy of it may be taken or transmitted into Australia, Canada or Japan, or distributed directly or indirectly in Canada or distributed or redistributed in Japan or to any resident thereof. Any failure to comply with this restriction may constitute a violation of U.S., Australian, Canadian or Japanese securities laws, as applicable. The distribution of this document in other jurisdictions may also be restricted by law, and persons into whose possession this document comes should inform themselves about, and observe, any such restrictions.

This document is not intended for potential investors and does not constitute or form part of any offer to sell or issue, or invitation to purchase or subscribe for, or any solicitation of any offer to purchase or subscribe for, any securities of the Company, nor shall it or any part of it or the fact of its distribution form the basis of, or be relied on in connection with, any contract or investment decision.

No representation or warranty, express or implied, is made or given by or on behalf of the Citycon Oyj (the "Company"), or any of their respective members, directors, officers or employees or any other person as to, and no reliance should be placed upon, the accuracy, completeness or fairness of the information or opinions contained in this document or any other information discussed orally. None of the Company or any of their respective members, directors, officers or employees or any other person accepts any liability whatsoever for any loss howsoever arising from any use of this presentation or its contents or otherwise arising in connection therewith.

This presentation includes forward-looking statements. The words "believe," "expect," "anticipate," "intend," "may," "plan," "estimate," "will," "should," "could," "aim," "target," "might," or, in each case, their negative, or similar expressions identify certain of these forward-looking statements. Others can be identified from the context in which the statements are made. By their nature forward-looking statements are subject to numerous assumptions, risks and uncertainties. Although we believe that the expectations reflected in these forward-looking statements are reasonable, actual results may differ materially from those expressed or implied by the forward-looking statements. We caution presentation participants not to place undue reliance on the statements

The information and opinions contained in this presentation are provided as at the date of this presentation and are subject to change without notice. Such information and opinions have not been independently verified.





CICITYCON

citycon.com